


Small-size anodized aluminium 6060 extruded profile, ideal to be flush-mounted even on thin surfaces or surface mounting on flat surfaces. Extremely easy to install, thanks to the snap-in diffuser, and the flush-mounted side supports. Required for the correct dissipation of LED strips, and recommended for alcove, under-wall cupboard, shelf and display case lighting.

EXTRUDED IN ITALY







1:1 SCALE



BASIC CODES

PA.C1.

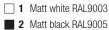
LENGTH

1 1000mm

2 2000mm

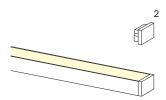
3 3000mm

FINISHES



7 Brushed aluminium





BASIC CODES


FINISHES

SC1.

☐ 1 White ☐ 2 Matt black

7 Brushed aluminium

Side aluminium closing support. Easy and quick to install, by exerting a slight side pressure.



BASIC CODES

LENGTH

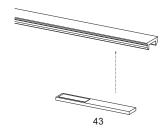
PA.13X08.

1 1000mm brushed

2 2000mm brushed

3 3000mm brushed

Brushed snap-on diffuser. The diffuser can be easily removed for maintenance operations.



BASIC CODES

TC22

Rectangular electronic device with ON/OFF TOUCH system. The LED can be switched ON/OFF by gently touching the sensitive device section. To be installed inside the profile, in contact with the diffuser, with the double-sided tape supplied (12Vdc and 24Vdc 3A max.)

 $\label{eq:code_code} \textbf{Code example: C1 Profile} + 1000 mm \ \textbf{Length} + \textbf{Brushed Aluminium Finish} = \textbf{Code: PA.C1.17}$

www.nanoledlighting.com 13